

## Certificate of Musicianship™

SCM Musical Knowledge Worksheet

Name:\_\_\_\_\_ Instrument:\_\_\_\_\_

Student Number: Teacher's Number:

Score\_\_\_\_\_ Check one: passed\_\_\_\_\_ needs more study\_\_\_\_\_

Passing Score: 70% or higher.

## Violin Level IX

Copyright © 2014 by the Satori Certificate of Musicianship.

2014 SCM Violin Level III

1. DENTIFY these thirds as major or minor



2. WRITE the missing notes for each third. Find them by counting half-steps on the keyboard on the previous page. (A down arrow means write a note below the given note.

An up arrow means write a note above the given note.)



## 3. WRITE these thirds






4. IDENTIFY the triad as major or minor.



5. WRITE the major and minor keys for each key signature. Write the major keys with capital letters and the minor keys lower case.



6. WRITE the major key and the key signature for each minor key.




7. WRITE major triads above these roots.






8. WRITE minor triads above these roots.




## 9. WRITE these minor scales.

natural minor




melodic minor



harmonic minor




natural minor



melodic minor



10. IDENTIFY the bottom third of the triad as major or minor.



11. IDENTIFY the top third of the triad as major or minor.



12. WRITE major triads above these roots.





13. WRITE minor triads above these roots.

